Cervical Cancer Screening in Manitoba



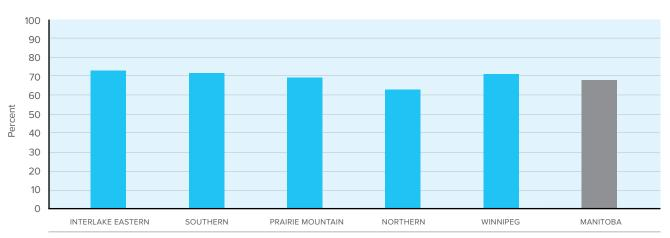
2012-2014 REPORT

The goal of CervixCheck is to decrease cervical cancer incidence and mortality through the development and management of comprehensive and equitable cervical cancer screening for Manitoba women. The program operates a registry of all Pap test, colposcopy and biopsy results, facilitates awareness and education about the importance of Pap tests, works with health care professionals to increase screening access, and supports health care provider, laboratory, and colposcopy quality assurance.

CervixCheck recommends that sexually active women have a Pap test every 3 years starting at age 21.

FIGURE 1

Percentage of women (21 – 69 yrs of age) who had at least one Pap test by Regional Health Authority from July 1st, 2011 to December 31st, 2014 (n = 248,555)

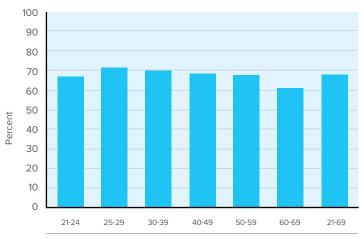


Regional Health Authority

NOTE: Population was calculated using Manitoba Health population data at the mid-point of the time frame; corrected for hysterectomy and invasive cervical cancer.

FIGURE 2

Percentage of women who had at least one Pap test by age group from July 1st, 2011 to December 31st, 2014 (n = 248,555)



Age Group

How Many Women Were Screened?

- ▶ 67.7% of women aged 21 69 had at least one Pap test between July 1st, 2011 and December 31st, 2014 (Figure 1).¹
- Participation was highest for women 25 29 years of age and declined with age (Figure 2).
- ▶ 80.3% of women age 21 66 had another Pap test within 42 months after a negative Pap test in 2010.
- ¹ Participation rate is the percentage of women who had at least one Pap test in the recommended screening interval (three year time period) plus six months.

NOTE: Population was calculated using Manitoba Health population data at the mid-point of the time frame; corrected for hysterectomy and invasive cervical cancer.

What did CervixCheck do to enhance participation?

CervixCheck continued to promote the "TellEveryWoman" brand strategy and annual October campaign. The goals of TellEveryWoman were to increase program recognition, drive activity to the TellEveryWoman.ca website, and increase adherence to the new three year screening interval through its "Every 3 Years" campaign message. TellEveryWoman activities included bus, billboards, community newspaper and Facebook advertising, as well as TV and radio commercials. CervixCheck also hosted a TellEveryWoman Facebook page which featured ongoing educational content as well as a photo contest in October called, "Good things come in 3's!"

- ▶ Between 2012 and 2014, the average number of pageviews per year to the TellEveryWoman.ca website was over 2,600. 74% of hits were from new visitors.
- ► TellEveryWoman on Facebook increased its "likes" from 35 in April of 2013 to 3,831 in December of 2014.

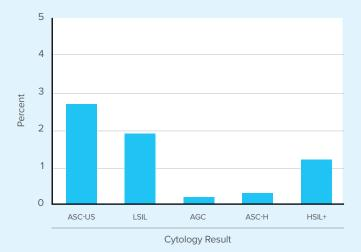
- ▶ In 2013, CervixCheck initiated recall letters to Manitoba women who were overdue for a Pap test. In 2014, CervixCheck initiated invitation letters to unscreened women. Between September 2013 and September 2014, 28% of women who received a recall letter had a Pap test within 12 months of receiving the letter (n = 18,586). Most women had a Pap test within one month of receiving the letter.
- In 2014, CervixCheck hosted a training workshop for health care providers to become competent to perform Pap tests. 11 nurses were trained in eight rural, northern and First Nations communities.
- CervixCheck partnered with clinics, nursing stations and health centers across the province to offer enhanced access to Pap test services through Pap test clinics. The number of clinics that offered Pap test services increased from 106 in 2012 to 140 in 2014. These clinics represented 89 communities in 2012 and increased to 114 communities in 2014.

What were the Pap test results?

- ► Since the introduction of liquid based cytology (LBC) in 2014, the percentage of test results that were reported as unsatisfactory declined from 2.8% in 2012 to 2.0% in 2014.
- ▶ 93.7% of women had a negative Pap test, 4.6% had a lowgrade Pap test (ASC-US or LSIL), and 1.7% had a high-grade (AGC, ASC-H, or HSIL) or more severe Pap test (Figure 3) (2012-2014).

FIGURE 3

Percentage of women (21-69 yrs of age) who had an abnormal Pap test result by diagnostic category from January 2012 to December 2014 (n = 16,119)



NOTE: ASC-US (Atypical squamous cells of undetermined significance), LSIL (Low-grade squamous intraepithelial lesion); AGC (Atypical glandular cells); ASC-H (Atypical squamous cells, cannot rule out high-grade); HSIL+ (High-grade squamous intraepithelial lesion or more severe).

How long did it take?

- In 2013, 84.5% of Pap tests were reported by the labs within 14 calendar days of the specimen date (n = 103,659). In 2014, 70.2% of Pap tests were reported by the labs within 14 calendar days of the specimen date (n = 86,116).
- ▶ For women who had a high-grade (AGC/ASC-H/HSIL) Pap test result, 81.1% had colposcopy within 12 months of the Pap test report date (Figure 4). 14.3% of women had not had colposcopy within two years of their high-grade Pap test result (2012-2013).
- 88.4% of women who had a high-grade (ASC-H/HSIL) or more severe Pap test result and a colposcopy within 12 months had a biopsy (2012-2013).

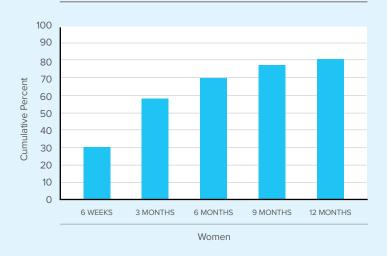
In an effort to reduce the time from high-grade Pap test result to colposcopy, CervixCheck started sending Pap test result letters to all women with a high-grade Pap test in 2015. Letters notify women of their high-grade test result and need for colposcopy, and encourage them to contact their health care provider to arrange an appointment for colposcopy.

How accurate was the Pap test?

► The percentage of high-grade Pap tests (HSIL+) that agreed with the subsequent biopsy result was 66.8% (n = 753) (2013).

FIGURE 4

Percentage of women with a high-grade Pap test result (≥AGC, ASC-H, or HSIL+) who had colposcopy within 6 weeks, 3 months, 6 months, 9 months and 12 months from the Pap test report date (2012-2013)



What were the outcomes?

- ► The pre-cancer detection rate was 10.8 per 1,000 women screened (n=2,793) (Figure 5).
- ► The invasive cervical cancer incidence rate from 2009 to 2013 ranged from 1.8 per 100,000 for women 20-24 years of age to 17.5 per 100,000 for women 40-44 years of age (Figure 6).
- ► The incidence rate was 3.5 per 100,000 for adenocarcinoma, and 4.9 per 100,000 for squamous carcinoma (all ages) (Figure 6).
- ► 55% of invasive cervical cancers were diagnosed at Stage 1 (Figure 7) (2009-2013).
- 47.2% of women diagnosed with invasive cervical cancer had a Pap test 6 months to 3 years before diagnosis, 11.4% of women had a Pap test 3 to 5 years before diagnosis, and 41.5% of women had a Pap test greater than 5 years before diagnosis or had no record of ever having a Pap test (Figure 8) (2011-2013).
- ▶ 5.3% of women who had a high-grade (HSIL+) Pap test result were lost to follow up (2013).

FIGURE 5

Pre-cancer detection rate per 1,000 women by age group from January 2011 to December 2013 (n = 2,793)

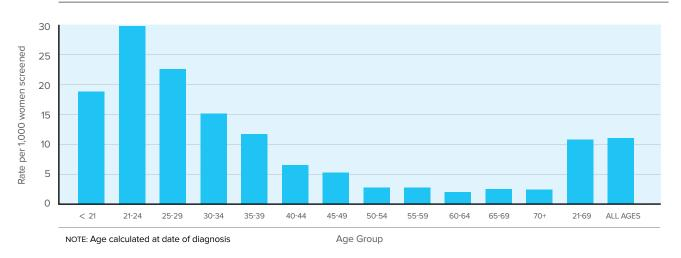


FIGURE 6
Invasive cervical cancer incidence per 100,000 women from January 2009 – December 2013 (n = 245)

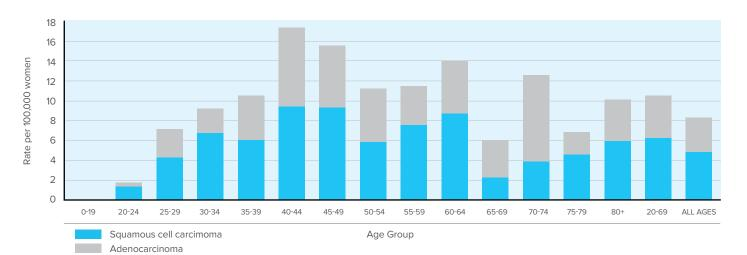
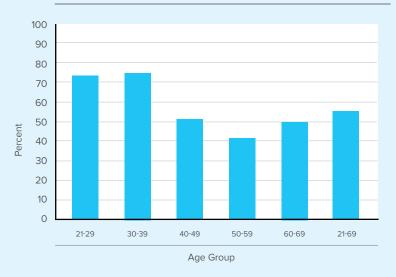


FIGURE 7

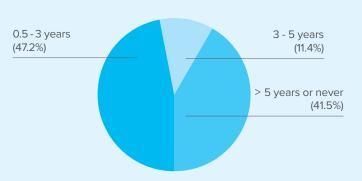
Percentage of invasive cervical cancers diagnosed at stage 1 by age group from January 2009 to December 2013 (n = 166)



NOTE: Age calculated at date of diagnosis

FIGURE 8

Percentage of women diagnosed with invasive cervical cancer by time since last Pap test from January 2011 to December 2013 (n = 123)



NOTE: More than 5 years includes women who had a Pap test more than 5 years prior to diagnosis, women who had no record of a Pap test, and women whose only Pap test was during the 6 months prior to diagnosis (because this Pap test was likely performed for diagnostic rather than screening purposes)

How are we doing?

As part of ongoing evaluation of CervixCheck, measures of program performance are compared to national targets as shown in Table 1.

TABLE 1

Comparison of CervixCheck outcomes with Canadian Targetsⁱ (women 21 – 69 years of age, unless otherwise indicated)

PERFORMANCE INDICATOR	TARGET	CERVIXCHECK OUTCOME
Participation Rate (42 months)	≥ 80% of women 21 to 69 years of age should be screened in the previous 42 months (three years plus six months).	67.7% (July 1st, 2011 – Dec 31st, 2014)
Unsatisfactory Specimen Rate	0.5 to ≤2%	2.5% (2012-2014)
Cytology Turn Around Time	90% within 14 calendar days	77.4% (2013-2014)
Time to Colposcopy	90% of women with a high-grade Pap test result should have a colposcopy within six weeks from the index Pap test report date.	30.4% (2012-2013)
Cytology Histology Agreement	≥ 65% of high-grade Pap tests (HSIL+ cytology result) should have a pre-cancerous, carcinoma in situ, or an invasive cancer histological outcome	66.8% (2013)
Cancer Incidence	5.5 cases per 100,000 by 2037 (based on 80% screening participation and 70% immunization)	8.4 cases per 100,000 (all ages) (2009-2013)

¹ Pan-Canadian Cervical Screening Network. Cervical Cancer Screening in Canada: Monitoring and Evaluation of Quality Indicators, Results Report, January 2011 to December 2013. Toronto: Canadian Partnership Against Cancer; January, 2016.



